LED Illumination Units

LF2B

LUMIFF



Universal input for global applications. Slim, compact, easy to install.





Slim & Compact

Universal input power supply is housed in a thin, 29-mm high housing. Clear or white cover is available.

Universal Input

100 to 240V AC

Versatile universal input can be used worldwide in various applications.



12V/24V DC

12/24V DC input is suitable for batteryoperated equipment

Ideal for battery-operated equipment or applications that are required to operate in emergency, such as solar power equipment.



Two easy mounting styles

Quick and easy installation

L-shaped (optional) or U-shaped (supplied) mounting brackets available for mounting.



IP65 waterproof & dustproof



APEM
Switches & Pilot Lights
Control Boxes
Emergency
Stop Switches
Enabling
Switches
Safety Products
Explosion Proof

LF2B LED Illumination Units

Universal input (100 to 240V AC) and 12/24V DC input models are available. Compact and slim design suitable for installing in various applications and also in narrow spaces. IP65 (waterproof, dustproof).



Package quantity: 1



AUTO-ID

Illumination Color	Daylight									
	Clear	Cover	White Cover							
Shape										
Rated Voltage	100 to 240V AC	12/24V DC	100 to 240V AC	12/24V DC						
LF2B-B (210mm)	LF2B-B3P-ATHWW2-1M	LF2B-B3P-BTHWW2-1M	LF2B-B4P-ATHWW2-1M	LF2B-B4P-BTHWW2-1M						
LF2B-C (330mm)	LF2B-C3P-ATHWW2-1M	LF2B-C3P-BTHWW2-1M	LF2B-C4P-ATHWW2-1M	LF2B-C4P-BTHWW2-1M						
LF2B-D (580mm)	LF2B-D3P-ATHWW2-1M	LF2B-D3P-BTHWW2-1M	LF2B-D4P-ATHWW2-1M	LF2B-D4P-BTHWW2-1M						
LF2B-E (830mm)	LF2B-E3P-ATHWW2-1M		LF2B-E4P-ATHWW2-1M							
LF2B-F (1,080mm)	LF2B-F3P-ATHWW2-1M		LF2B-F4P-ATHWW2-1M							

 $[\]bullet \ \text{Use Class 2 power supply when using the LF2B as UL/c-UL listed LED illumination unit (12/24V \ DC \ only)}.$

Part No. Development

LF2B- <u>C</u> <u>3</u> P - <u>A</u>THWW2 - 1M

Length ——— Cover Rated Voltage
B: 210mm 3: Clear A: 100 to 240V AC

4: White

C: 330mm D: 580mm E: 830mm F: 1,080mm B: 12/24V DC (210, 330, and 580mm lengths only)

Accessories

Model	Part No.	Package Quantity	Remarks		
U-shaped Mounting Bracket	LF9Z-1SB21PN10	10	Supplied with LF2B. LF2B-B, -C, and D: Two brackets are supplied. LF2B-E: Three brackets are supplied. LF2B-F: Four brackets are supplied.		
L-shaped Mounting Bracket	LF9Z-1SB22PN10	10	Two brackets (for right and left) are required for alternate mounting of an LF2B.		

www.atm-treichl.de

APEM Switches & Pilot Lights Control Boxes Emergency Stop Switches Enabling Switches Safety Products **Explosion Proof** Terminal Blocks Relays & Sockets Circuit Protectors **Power Supplies**

Specifications

Model	LF2B-B (210mm)	LF2B-C (330mm)	LF2B-D (580mm)	LF2B-E (830mm)	LF2B-F (1,080mm)				
Rated Voltage		100 to 240V AC, 50/60 Hz (voltage range: 90 to 264V AC)							
		12/24V DC (voltage range: 10.8 to 30V DC)							
Input Current (typ.)	100 to 240V AC	28 mA	57 mA	80 mA	128 mA	165 mA			
(at the rated current) (*1)	12/24V DC	215 mA	409 mA	880 mA					
Power Consumption (typ.)	100 to 240V AC	2.2W	4.4W	7.8W	12.2W	15.9W			
(at the rated voltage)	12/24V DC	2.6W	4.9W	10.6W					
Insulation Resistance		100MΩ min. (500V DC meggar)							
Dialoctric Ctronath	100 to 240V AC	2,000V AC, 1 minute (between live and dead parts)							
Dielectric Strength	12/24V DC	1,000V AC, 1 minute (between live and dead parts)							
Vibration Resistance (damage limits)		Frequency: 5 to 55 Hz, Amplitude 0.17 mm Acceleration 20m/s ² , 2 hours each in 3 axes							
Shock Resistance (damage limits	Shock Resistance (damage limits)		300m/s ² , 5 shocks each in 6 axes						
Operating Temperature		-30 to +55°C (no condensation)							
Operating Humidity	45 to 85% (no freezing)								
Storage Temperature	-35°C to +70°C (no condensation)								
Operating Atmosphere	No corrosive gas								
Life (*2)	40,000 hours (Ta = 25 °C) (The total illumination life in which the illuminance maintains a minimum of 70% of the initial value.)								
Degree of Protection	IP65 (IEC 60529)								
Material		Cover: polycarbonate, End cover/cable gland: polyamide. Wire: PVC (AWG18×2C)							
W-!	100 to 240V AC	200g	255g	400g	520g	645g			
Weight (approx.)	12/24V DC	175g	235g	370g					

^{*1) 100} to 240V AC: at 100V AC, 12/24V DC: 12V DC

LED Optical Specifications

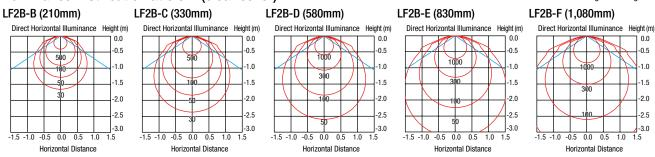
Illumination Color	Daylight										
Color Temperature	6,500K										
Model	LF2B-B (210mm)		LF2B-C (330mm)		LF2B-D (580mm)		LF2B-E (830mm)		LF2B-F (1,080mm)		
Cover	Clear	White	Clear	White	Clear	White	Clear	White	Clear	White	
Luminous Flux (typ.)	235 lm	215 lm	465 lm	425 lm	935 lm	860 lm	1,380 lm	1,270	1,860 lm	1,710 lm	
Reference Illuminance (typ.) at 0.5m directly below	290 lx	265 lx	540 lx	500 lx	1,065 lx	980 lx	1,385 lx	1,275 lx	1,520 lx	1,400 lx	

· LED modules and illumination units may vary in illumination colors and illuminance.

LED Illumination Controllers

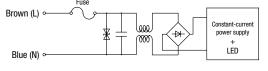
> Operator Interfaces Sensors AUTO-ID

Illuminance Distribution at 0.5m (clear cover)

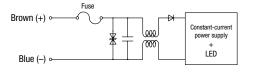


Internal Circuit

100 to 240V AC

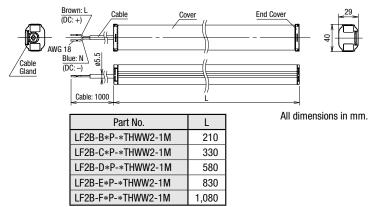


12/24V DC



Dimensions

Without mounting bracket



Half value angle: 110 degrees

0.0

-0.5

-1.0

-1.5

-2.0

-2.5

^{*2)} LED life depends on the operating environment.

APEM Switches &

Pilot Lights

Control Boxes

Stop Switches Enabling

Relays & Sockets
Circuit
Protectors

Power Supplies

LED Illuminatio

Controllers Operator

Interfaces

Sensors

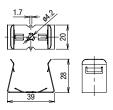
Emergency

Switches
Safety Products
Explosion Proof
Terminal Blocks

With mounting bracket LF9Z-1SB21 (U-shaped brackets supplied with LED)

Mounting Bracket (supplied) Flat Screw M4 (supplied) Flat Screw M4 (supplied) Recommended mounting centers: B A Recommended Mounting Hole Layout Mounting Hole Layout

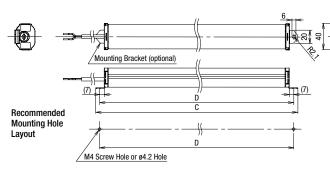
Mounting bracket LF9Z-1SB21



Mounting bracket LF9Z-1SB22



With mounting bracket LF9Z-1SB22 (L-shaped bracket purchased separately from LED)



Part No.	Α	В	С	D	Required No. of Mounting Bracket	
rait NO.					LF9Z-1SB21 (*1)	LF9Z-1SB22
LF2B-B*P-*THWW2-1M	165	_	236	224		
LF2B-C*P-*THWW2-1M	285	_	356	344	2	
LF2B-D*P-*THWW2-1M	535	_	606	594		2
LF2B-E*P-*THWW2-1M	785	393	856	844	3	
LF2B-F*P-*THWW2-1M	1,035	345	1,106	1,094	4	

^{*1)} Supplied with LF2B.

⚠ Safety Precautions

- Do not disassemble, repair, or modify LF2B. Otherwise electric shock, fire, or malfunction may occur.
- Turn off power before wiring. To prevent electric shock or damage, ensure that the wiring is correct.
- Do not stare directly into the LF2B while it is lit, and do not project the light towards other people, otherwise their eyes may be injured.
- The LF2B is general-purpose industrial electric device. Do not use
 with electronic equipment which may cause harm or injury to anyone
 or threaten life in case a malfunction or failure occurs.

LF2B

Operating Instructions

- LED modules may vary in illumination colors and illuminance.
- Before designing equipment and powering up units, confirm the specifications described in the instruction sheet.
- Apply voltage within the rated values, otherwise the LED elements may be damaged.
- The LF2B is vulnerable to static electricity. Take sufficient measures for protection against static electricity and voltage surges.
- Make sure that the unit is not dropped during transportation, installation, and operation, otherwise damage may result.
- Do not pull or push the cable, otherwise damage may result.
 Allow sufficient slack to the cable while wiring.
- Do not apply excessive force. Do not leave a damaged unit unattended or use a damaged unit.
- Do not use or store in a location subjected to vibration and shock.

- . Do not use in the following locations:
 - * Exposure to direct sunlight, near heaters, high temperatures
 - * Subject to oil, metal powder, chemicals, and corrosive gases (Plastic illumination surface: avoid iron powder and oil)
 - st Places with high humidity such as basements and greenhouses
 - * Cold storage warehouses (make sure that no freezing occurs)
- Do not loosen screws, otherwise the protection characteristics will be impaired.
- To clean the cover, use a soft cloth with water or neutral detergent.
 Do not use solvents such as thinners, benzene, or alkaline, otherwise discoloration, deterioration, or decrease in strength may occur.
- The edge of the cable sheath is not waterproof construction. Water may invade the LF2B in a capillary action when water splashes directly onto the cable sheath.

Die technischen Daten und sonstigen Beschreibungen dieser Druckschrift können ohne vorherige Ankündigung geändert werden.

TREICHL - ATM Electronic

Auf der Bült 10 - 12 D – 41189 Mönchengladbach **E-Mail:** service@atm-treichl.de Telefon +49-2166/9585-45 Telefax +49-2166/9585-47 Internet: www.atm-treichl.de

www.atm-treichl.de